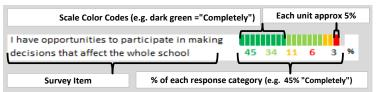
NORTH RIVER

MY VOICE, MY SCHOOL Parent/Guardian Survey 2015 Report

HOW TO READ THIS REPORT



MEASURE SCORES

Scores are calculated by aggregating the response items in that measure, giving more weight to those reponse items that are harder to agree with.

• Because schools are compared to other schools in the district, performance may be labeled "weak" despite having a majority of positive responses to individual items.

80-100 VERY STRONG STRONG NEUTRAL WFAK

0-19 VERY WEAK

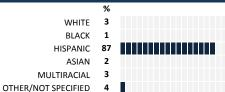
SCORE SCALE

RESPONSE RATE

My School's Response Rate 69%

- Results not reported for schools with a response rate less than 30%.
- · Response rate estimated by dividing the school's April 2015 enrollment by total number of children parents report having at the school.

SURVEYED PARENT RACE



SCHOOL RECOMMENDATION

How likely are parents to recommend this school, on a scale of 1 to 10?

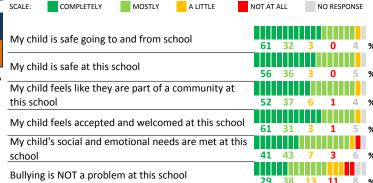
My School's Average Score

8.1

27 32 29 **10**

SCHOOL SAFETY

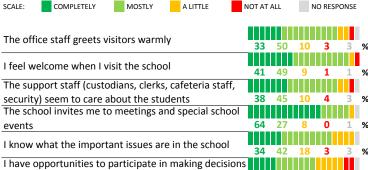
How much do you agree with the following statements about your child's school?



SCHOOL COMMUNITY

My School's Score	20	WEAK

How much do you agree with the following statements about your child's school? SCALE: A LITTLE NOT AT ALL





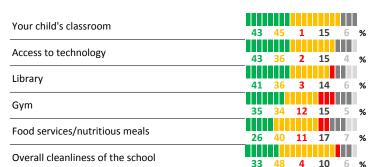
EXCELLENT

SCALE:

My School's Score	33	WEAK
-------------------	----	------

How would you rate the quality of the following facilities at your school? POOR

SATISFACTORY



PARENT-TEACHER PARTNERSHIP

that affect the whole school community

My School's Score	29	WEAK

·								
How much do you agree with the following statements about your child's								
teacher?								
SCALE: COMPLETELY MOSTLY A LITTLE NOT AT ALL NO RESPO						ONSE		
- 1								
The teacher(s) respects me	_	81	17	1	0	1	%	
The teacher(s) does his or her best to help my child	d	Ш						
learn		69	24	6	1	1	%	
The teacher(s) always has my child's best interest i	in	Ш						
mind		62	31	6	0	2	%	
I am comfortable sharing my concerns with this		Ш						
teacher(s)		64	29	4	2	1	%	Z
My child can learn a lot from this teacher(s)								Ī
		64	29	4	1	2	%	
My child will be more successful as an adult becau	ise	Ш						S
of this teacher(s)		51	41	5	2	1	%	
The teacher(s) let me know what they are working								ı
on in class		46	38	11	3	2	%	(
The teacher(s) contacts me personally to discuss m	ny	Ш						-
child (strengths, weaknesses)	,	48	27	14	10	1	%	١
The teacher(s) provides suggestions for how to		П						-

ADDITIONAL ITEMS

How much do you agree with the following statements?

SCALE: COMPLETELY MOSTLY	A LITTLE	NOT A	ΓALL	NC	RESPO	NSE
I'm happy with my child's summer le	earning					
opportunities.		38	39	11	6 6	%
I feel like grading practices in this school are fair						
		39	45	12	1 4	%
The children at this school respect th	ne school staff					
		43	41	8	2 6	%
School ID - 61035/I Netwo	rk - Network 1					



support my child in school

DON'T KNOW/DNA NO RESPONSE